

Year 6 SATs 2025 Presentation for Parents, Carers & Guardians

What are the SATs?

- SATs are the Standardised Assessment Tests that are given to children at the end of Key Stage 2.
- The SATs take place over four days, starting on Monday 12th May ending on Thursday 15th May.
- The SATs papers consist of:
 - Grammar, punctuation and spelling (paper 1: GPS) Monday 12th May
 - Grammar, punctuation and spelling (paper 2: Spelling) Monday 12th May
 - Reading Tuesday 13th May
 - Maths (paper 1: Arithmetic) Wednesday 14th May
 - Maths (paper 2: Reasoning) Wednesday 14th May
 - Maths (paper 3: Reasoning) Thursday 15th May
- Writing is assessed using evidence collected throughout Year 6. There is no Year 6 SATs writing test.

The key stage 2 tests will be taken on set dates unless your child is absent, in which case they may be able to take them up to 5 school days afterwards.

When and how the SATs are completed

- The tests take place during normal school hours, under exam conditions.
- Children are not allowed to talk to each other from the moment the assessments are handed out until they are collected at the end of the test.
- After the tests are completed, the papers are sent away to be marked externally.
- The results are then sent to the school in July.
- Each test lasts no longer than 60 minutes:
 - Spelling, punctuation and grammar (paper 1: Grammar/ Punctuation) 45 minutes
 - Spelling, punctuation and grammar (paper 2: Spelling) 15 minutes
 - Reading 60 minutes
 - Maths (paper 1: Arithmetic) 30 minutes
 - Maths (paper 2: Reasoning) 40 minutes
 - Maths (paper 3: Reasoning) 40 minutes



Specific arrangements for SATs

Children with additional needs (who have similar support as part of day-to-day learning in school) may be allotted specific arrangements, including:

- Additional (extra) time;
- Tests being opened early to be modified;
- An adult to scribe (write) for them;
- Using word processors independently;
- An adult to read for them (including a translator);
- The use of prompts or rest breaks;
- Arrangements for children who are ill or injured at the time of the tests.

Pupils with an EHCP are automatically allowed up to 25% additional time (except for the spelling paper, which is not strictly timed). Pupils who use the modified large print or braille versions of the tests are automatically allowed up to 100% additional time.

The results

Tests are marked externally. Once marked, the tests will be given the following scores:

- A raw score (total number of marks achieved for each paper);
- A scaled score (see below);
- A judgement on if the National Standard has been met.

After marking each test, the external marker will convert the raw score to a scaled score. Even though the tests are made to the same standard each year, the questions must be different. This means the difficulty of the tests may vary. Scaled scores ensures an accurate comparison of performance over time.

Scaled scores range from 80 to 120.

A scaled score of 100 or more shows the pupil is meeting the National Standard.



Grammar, Punctuation and Spelling: Monday 12th May

Grammar, punctuation and spelling consists of two papers.

- Paper 1 focuses on all three elements (grammar, punctuation and spelling or GPS).
 The paper lasts for 45 minutes.
- Paper 2 consists of a spelling test only. It should take approximately 15 minutes, although this is not a set amount of time (pupils should be given as much time as they need to complete the test).

Grammar, Punctuation and Spelling: Paper 1 (GPS)

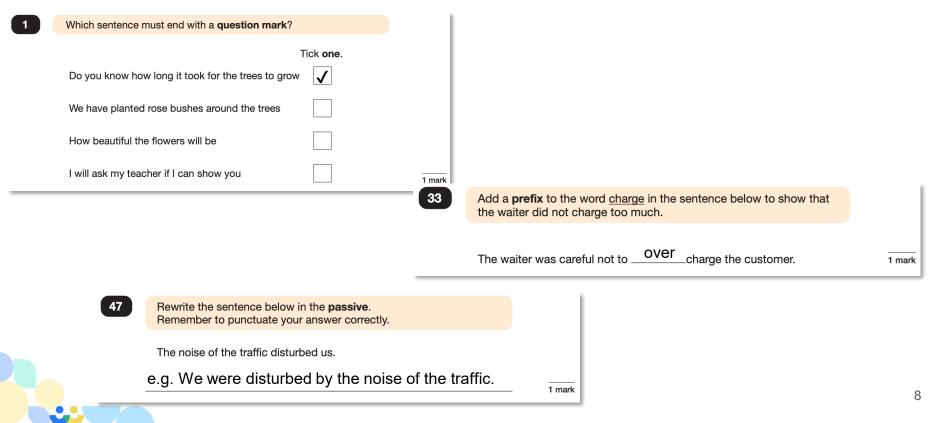
The children will have been working hard with their class teacher on developing and securing their knowledge of the technical vocabulary needed in this test.

This test focuses on:

- Grammatical terms/ word classes;
- Functions of sentences;
- Combining words, phrases and clauses;
- Verb forms, tenses and consistency;
- Punctuation;
- Vocabulary;
- Standard English and formality.

This test requires a range of answer types but does not require longer formal answers.

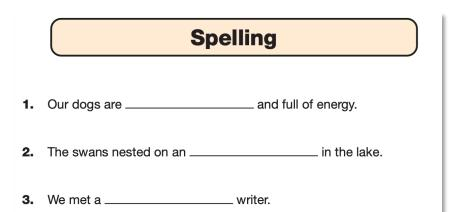
Grammar, Punctuation and Spelling: Paper 1 (GPS)



Grammar, Punctuation and Spelling: Paper 2 (spelling)

Paper 2 is a shorter paper that focuses solely on spellings.

Example questions:



2024 Spelling script

Spelling 1: The word is young. Our dogs are young and full of energy. The word is young.

Spelling 2: The word is **island**. The swans nested on an **island** in the lake. The word is **island**.

Spelling 3: The word is famous.

We met a **famous** writer.

The word is **famous**.

9

Reading: Tuesday 13th May

There is one reading test that lasts for 60 minutes.

The test is designed to measure if the children's comprehension of age-appropriate reading material meets the national standard. There are three different set texts for children to read. These could be any combination of non-fiction, fiction and/ or poetry.

The test covers the following areas (known as Content Domains):

- Give/ explain the meaning of words in context;
- Retrieve and record information/ identify key details from fiction and non-fiction;
- Summarise main ideas from more than one paragraph;
- Make inferences from the text/ explain and justify inferences with evidence from the text;
- Predict what might happen from details stated and implied;
- Identify/ explain how information/ narrative content is related and contributes to meaning as a whole;
- Identify/ explain how meaning is enhanced through choice of words and phrases;
- Make comparisons within the text.

The reading SATs paper requires a range of answer styles.

Example questions:

Read the paragraph beginning: They are not hedgehogs...

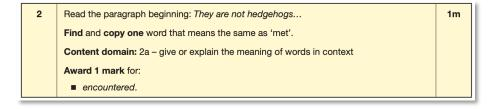
Find and copy one word that means the same as 'met'.

1 mark

Madagascar is an island country in the Indian Ocean, off the coast of East Africa. It is well known for its range of weird and wonderful wildlife.

Imagine treading through the rainforest in Madagascar and noticing hurried movements in the plants below you. You creep forward to investigate. Suddenly, you see a group of animals unlike anything that you have seen before. Ten of them are sniffing along the ground with long, pointy snouts that look almost like bird beaks. The creatures are quite small – maybe the size of a pet hamster. Their bodies are round and covered with spines like a hedgehog. They are brightly coloured like a bumblebee with yellow streaks running down their backs and legs. On their heads, each of the animals has a crown of bright yellow spikes.

They are not hedgehogs, birds or bumblebees, even if they look like a confused hodgepodge of these animals. You have encountered a family of lowland streaked tenrecs. They are one of many species of tenrecs living in Madagascar.



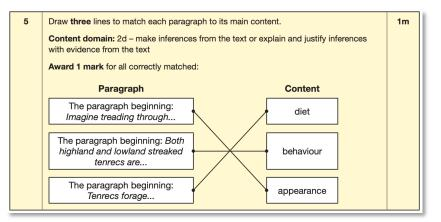
Example questions:

Look at the section: What issues are streaked tenrecs facing?	
What serious problems are streaked tenrecs facing?	
Give two problems.	
1	
2	2 marks
Look at the section: What issues are streaked tenrecs facing?	Up to
What serious problems are streaked tenrecs facing?	2m
Give two problems.	
Content domain: $2d$ – make inferences from the text or explain and justify inferences with evidence from the text	
Award 1 mark for reference to any of the following, up to a maximum of 2 marks:	
1. deforestation / the destruction of streaked tenrecs' habitat, e.g.	
deforestation destroys their habitat	
 tenrecs live in the rainforest and it's being destroyed 	
• the landscape is being destroyed.	
	What serious problems are streaked tenrecs facing? Give two problems. 1. 2. Look at the section: What issues are streaked tenrecs facing? What serious problems are streaked tenrecs facing? Give two problems. Content domain: 2d - make inferences from the text or explain and justify inferences with evidence from the text Award 1 mark for reference to any of the following, up to a maximum of 2 marks: 1. deforestation / the destruction of streaked tenrecs' habitat, e.g. • deforestation destroys their habitat • tenrecs live in the rainforest and it's being destroyed

5

Draw three lines to match each paragraph to its main content.

Paragraph	Content
The paragraph beginning: Imagine treading through	• diet
The paragraph beginning: Both highland and lowland streaked tenrecs are	• behaviour
The paragraph beginning: Tenrecs forage	• appearance



Example questions: 3 mark question

26

Look at the whole text.

Write **three** pieces of evidence that show Ned was nervous about Louie's tightrope walking.

1. _____

2.		

3. _

3 marks

Qu.	Requirement	Mark	l
26	Look at the whole text.	Up to	
	Write three pieces of evidence that show Ned was nervous about Louie's tightrope walking.	3m	
	Content domain: 2d – make inferences from the text or explain and justify inferences with evidence from the text		
	Award 1 mark for reference to any of the following up to a maximum of 3 marks:		
	1. the quotation, You ain't getting up on that?		
	2. the quotation, It isn't safe, Louie / You can't just get up on the rope and, e.g.		l
	he told her that it wasn't safe for her		
	 he wasn't sure that it was safe for her to be on it. 		L
	3. the quotation, It's a proper skill / It takes years of practice, e.g.		
	he pointed out it takes years to master		L
	he thought she needed more practice.		
	4. the quotation, Shouldn't I stay here? / Just in case you fall?, e.g.		
	he thought she would fall		
	 he wanted to stay beneath the rope incase she falls 		
	he offered to help if she fell		L
	he was asking if he should stay there		L
	he hesitated to move – thinking she would fall.		
	5. the quotation, Ned breathed in sharp.		l
	Do not accept reference to the quotation, You better come down.		
	Do not accept reference to the quotation, He thought it was all one big prank.		

Since the current testing formation for the SATs began in 2016, there has been a tendency for three types of questions to be the most popular.

In the 2024 Reading SATs paper,

- 10% of marks could be gained from answering questions involving giving and explaining the meaning of words in context;
- 38% of marks could be gained from answering questions involving retrieving and recording information or identifying key details from a text;
- 44% of marks could be gained from answering questions involving making inferences from a text and justifying inferences with text evidence.

When reading with your child at home try focusing on these types of questions.



Maths: Wednesday 14th May and Thursday 15th May

The maths assessments consist of three tests.

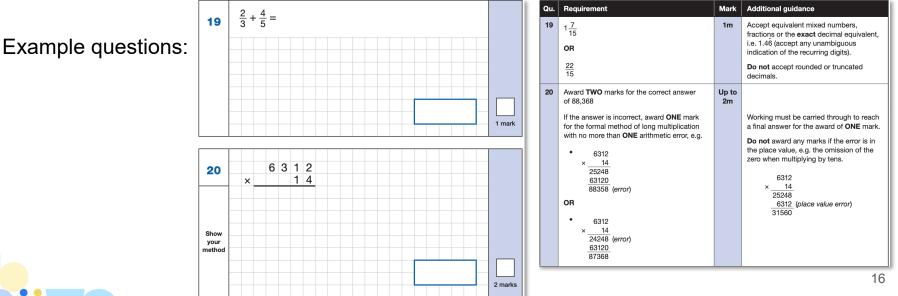
- Paper 1: Arithmetic (30 minutes) Wednesday 14th May
- Paper 2: Reasoning (40 minutes) Wednesday 15th May
- Paper 3: Reasoning (40 minutes) Thursday 15th May



Maths Paper 1 (Arithmetic)

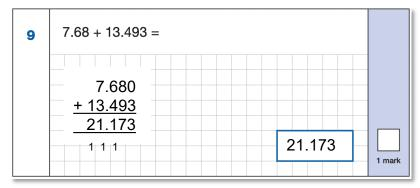
The maths arithmetic paper has a total of 40 marks and lasts for 30 minutes.


The test covers the four operations (addition, subtraction, multiplication, division, including order of operations requiring BIDMAS), percentages of amounts and calculating with decimals and fractions.

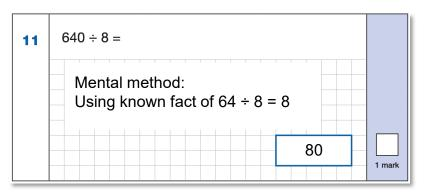



Maths Paper 1 (Arithmetic)

Example 1 mark questions:

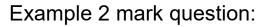


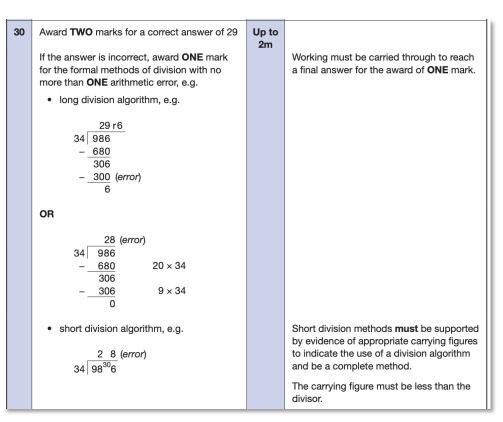






Maths Paper 1 (Arithmetic)





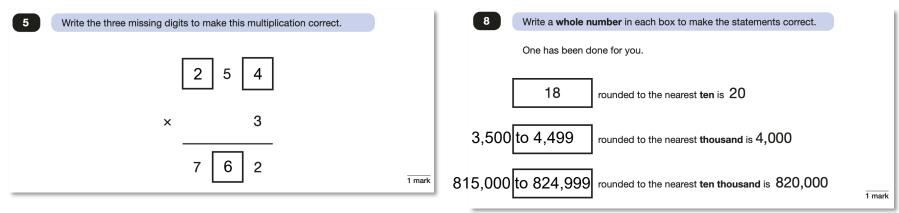
Maths Papers 2 and 3 (Reasoning)

Paper 2 will take place on Wednesday 14th May and paper 3 will take place on Thursday 15th May. These tests have a total of 35 marks each and lasts for 40 minutes each.

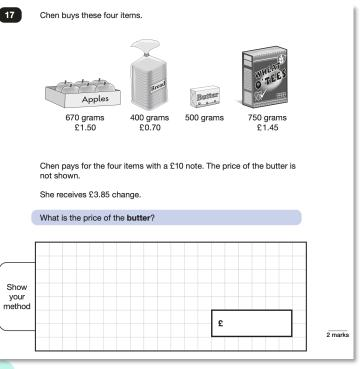
These papers require children to demonstrate their mathematical knowledge and skills, as well as their ability to solve problems and their mathematical reasoning. They cover a wide range of mathematical topics from key stage 2 including,

- Number and place value (including Roman numerals);
- The four operations;
- Geometry (properties of shape, position and direction);
- Statistics;
- Measurement (length, perimeter, mass, volume, time, money);
- Algebra;
- Ratio and proportion;
- Fractions, decimals and percentages.

Maths Papers 2 (Reasoning)

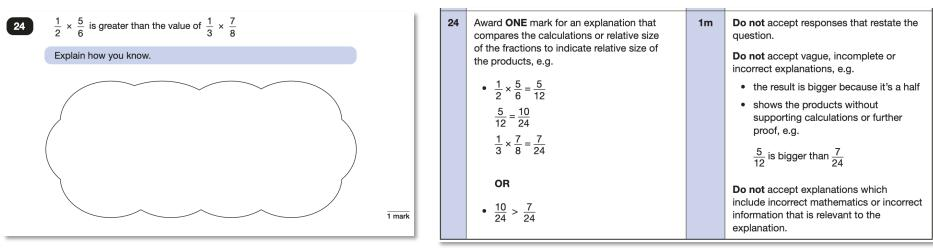


Maths Papers 2 (Reasoning)



17	Award TWO marks for the correct answer of (£)2.50	Up to 2m	
	If the answer is incorrect, award ONE mark for evidence of an appropriate complete method which contains no more than ONE arithmetic error, e.g. • £1.50 + £0.70 + £1.45 = £3.65 £10.00 - £3.65 = £6.15 (error) £6.15 - £3.85 = £2.30 OR • £1.50 + £0.70 + £1.45 + £3.85 = £7.50 £10.00 - £7.50 = £3.50 (error) If no final answer is given, all calculations within an appropriate method must be evaluated correctly for the award of ONE mark, e.g. • £1.50 + £0.70 + £1.45 = £3.65 £10.00 - £3.65 = £6.35 £6.35 - £3.85		Accept for ONE mark an answer of £250, £250p, £2,50 or £2.5 as evidence of an appropriate method. Refer to section 6.1 on pages 14 and 15 for additional guidance on marking answers involving money. Misreads of £3.85 as £3.65 OR miscopies of £3.65 as £3.85 are not allowed.

Maths Papers 3 (Reasoning)



Maths Papers 3 (Reasoning)

Example question:

A band holds a concert for charity.

21	

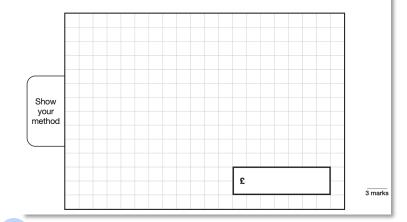
The tickets cost £27 each.

They sell 635 tickets.

They pay £3,180 to use the hall.

They give one-third of the **remaining** amount to charity.

How much money does the band give to charity?



21	Award THREE marks for the correct answer of $(\mathfrak{L})4,655$	Up to 3m	A misread of a number may affect the
	01(2)4,000	om	award of marks. No marks are awarded if there is more than one misread or if the mathematics is simplified.
	Award TWO marks for:		Any appropriate rounding or truncating
	 an incorrect answer with evidence of an appropriate complete method with no 		of the answer does not negate an appropriate method.
	more than one arithmetic error, e.g.		Any answer which does not result from
	635 × £27 = £17,045 (error)		correct rounding or truncating implies an
	$\pounds17,045 - \pounds3,180 = \pounds13,865$		additional step not shown.
	$\pounds13,865 \div 3 = \pounds4,621.66$		
	OR		
	 for sight of (£)13,965 (as evidence of two steps completed correctly) 		TWO marks will be awarded for an appropriate method with the misread number followed through correctly.
	Award ONE mark for:		ONE mark will be awarded for evidence of
	 evidence of an appropriate method with more than one error 		an appropriate method using the misreac number followed through correctly with n more than one error.
	OR		Answer need not be obtained for the
	 sight of (£)17,145 (as evidence of the multiplication step completed correctly). 		award of ONE mark.

Supporting your child in preparing for the SATs

Firstly, a positive attitude goes a long way. Give them as much encouragement and support as you can (but we don't need to tell you that)!

Tips:

- Don't use past papers as they are used in school to prepare the children.
- Attend any SATs meetings at school (or read any literature sent home).
- Talk to your child's class teacher if you have any concerns rather than worry your child.
- Encourage your child to talk to their teacher or a trusted adult (including yourself) about their anxieties. Don't forget that a small amount of anxiety is normal and not harmful.
- Give your child a quiet, distraction free space to complete homework or study.
- Give your child time to go outside and reduce screen time.
- Ensure your child is eating and drinking well and getting a good amount of sleep.
- Plan something nice and fun for the weekends before and after SATs. This will help them to relax before the SATs and give them something to look forward to after.

How to Help Your Child with Reading



- Listening to your child read can take many forms.
- Enjoy stories together reading stories to your child at KS1 and KS2 is equally as important as listening to your child read.
- Read a little at a time but often, rather than rarely but for long periods of time!
- Talk about the story before, during and afterwards discuss the plot, the characters, their feelings and actions, how it makes you feel, predict what will happen and encourage your child to have their own opinions. Use the bookmark that the Year 6 teachers sent home before Christmas- this has useful questions and prompts to help develop your child's understanding of the text.
- Look up definitions of words together you could use a dictionary, the internet or an app on a phone or tablet.
- All reading is valuable it doesn't have to be just stories. Reading can involve anything from fiction and non-fiction, poetry, newspapers, magazines, football programmes, TV guides.
- Visit the local library it's free!

How to Help Your Child with Writing



- Encourage opportunities for writing such as letters to family or friends, shopping lists, notes or reminders, stories or poems.
- Write together be a good role model for writing.
- Encourage use of a dictionary to check spelling and a thesaurus to find synonyms and expand vocabulary.
- Allow your child to use a computer for word processing, which will allow for editing and correcting of errors without lots of crossing out.
- Remember that good readers become good writers! Identify good writing features when reading (e.g. vocabulary, sentence structure, punctuation).
- Show your appreciation: praise and encourage, even for small successes!

How to Help Your Child with Maths

Redbridge Primary School

- Play times tables games.
- When you're cooking, children can measure out ingredients on the scale. They can work out at what time the food will be ready.
- If you're at a train station, get children to look at the timetable and work out how many minutes it takes to get to another station.
- Play mental maths games including counting in different amounts, forwards and backwards.
- Ensure that children are secure in using written methods for all four operations.
- Practise solving word problems.
- When you go to the supermarket, encourage your child to calculate the total cost of items and the amount of change expected.
- If you're eating out in a restaurant, get children to work out how much service charge to give (e.g. 10% or 12.5% of the bill), or get them to work out how much the bill cost without the service charge.
- Ask your child what they are learning at school and practise these skills and concepts at home.

Other Useful websites:

TT Rockstar - https://ttrockstars.com/

School Online - <u>https://www.schoolonline.co.uk/home-2/</u>

Useful Revision Websites

<u>http://www.grammar-monster.com/</u> <u>https://www.bbc.co.uk/education/levels/zbr9wmn</u> <u>https://www.mathsisfun.com/</u> <u>https://uk.ixl.com/math/</u> <u>https://uk.ixl.com/ela/</u>

School online https://www.schoolonline.co.uk/

Test frameworks

Maths

https://www.gov.uk/government/publications/key-stage-2-mathematics-test-framework Reading

https://www.gov.uk/government/publications/key-stage-2-english-reading-test-framework SPaG

https://www.gov.uk/government/publications/key-stage-2-english-grammar-punctuation-andspelling-test-framework Further Supporting your child in preparing for the SATs

Further tips:

- Create a revision timetable that works for you and your child. For some families, 10 to 20 minute activities over a few days works best. For others, a longer study session one day a week might be better.
- Keep revision light. Going over key skills (times tables, real world mental maths as you are shopping or cooking) is a good way to keep revision light.
- As we said before, avoid using past papers. There are plenty of free or inexpensive SATs practice materials for parents available.
- If you're looking to support your child further with maths at home, there are lots of good websites with free Year 6 revision resources. Start with

<u>thirdspacelearning.com/blog/category/for-parents/</u> or register free for the Third Space Learning Maths Hub (<u>mathshub.thirdspacelearning.com</u>)



Things to remember about SATs

SATs focus on what children know about Maths and English.

They will not reflect how talented they are at science, geography, art, PE..., and they certainly won't highlight all their amazing personal characteristics.

SATs don't tell the whole story.

Their results will say if they did or did not meet a certain standard but not necessarily by what margin. These thresholds change each year according to the overall national performance, so what was classed as 'meeting the expected standard' this year might not be the same as last year. Your school may be able to provide you with more detailed feedback.

SATs are only four days out of a whole Primary School career. In reality, there's one or two papers each day that last 30 to 60 minutes.